



Champion's Guide



Welcome to Your Move Schools

Your Move Schools is a free program that supports students to walk, wheel, ride and catch public transport more often for the school journey. Your Move offers teaching resources, expert advice and access to funding and rewards to encourage schools to use active and sustainable transport options.

Benefits to your school:

An inclusive accreditation system that encourages whole-school engagement

Increased student autonomy, responsibility and resilience Professional
Development
opportunities for
teachers





Curriculum-linked lesson plans teaching sustainability and how it relates to students' own lives



Access to Your Move resources, rewards, grants and other funding initiatives*



Increased physical activity for students, leading to positive learning and health outcomes



Reduced car-based congestion at school peak times

^{*} Eligibility requirements apply to be able to access grants and other funding initiatives.

Who can join?

Your Move Schools is a free program and is open to any school or educational facility for children in Western Australia. Our member schools range from K-12 and are located throughout the Perth metropolitan and WA regional areas.

Member schools are required to conduct a Hands Up Survey of students' travel behaviour at the start and end of every year.

Role of a Your Move Champion

As a Your Move Champion, you have an opportunity to engage with your school community and deliver fun and meaningful initiatives that will improve health and wellbeing.

The Champion's role is to:

- be the Your Move contact for the school
- encourage students, families and fellow staff to get more active for the school trip.
- create a team to help coordinate Your Move activities
- advocate for active travel
- coordinate stories to post on the Your Move website.

School team

Share the workload and the fun by creating a Your Move School Team to help plan and earn points for completing activities, submitting Hands up Surveys and writing stories to report on your progress.

The team can include students, teachers, principals, deputies, parents, community members and local government officers. Make sure you invite one or two others to be registered as champions on the website, so that they are able to share the load.

School community

Ultimately, the aim of Your Move Schools is to get more students riding their bikes, walking, scooting and using public transport to get to and from school.

The Your Move team are here to help

To support your school along the Your Move journey, the Your Move team at the Department of Tranport will:

- offer expert advice in travel behaviour change;
- conduct a one-on-one onboarding phone call and on-going support;
- send regular eNews and updates and stories from the program;
- offer a huge range of Reward Shop items for running activities and supporting active travel at your school;
- offer Professional Development opportunities with funding available for teacher relief.

Top tip:

Check out our resources for a huge range of activities, lesson plans and events you can run at your school to get your students moving.

yourmove.org.au/resources



How does it work?

Your Move Schools supports participants through the Your Move website, to:



Every Your Move journey is different, depending on the goals of each school.

As the Your Move Champion, you can work with your team to decide what activities are a good fit for your school community and create a plan for the year.

Ideas to get you started

- Do a Hands Up Survey to measure your progress with Your Move.
- Download the Communications and Media Kit with content and tiles to promote Your Move.
- Complete the lesson plan, *Map My Journey to School*.
- Run and promote a regular active travel day like Fume Free Fridays or Wheels on Wednesday.
- Start a regular Walking School Bus.
- Invite Transperth for an incursion to teach students about catching public transport.

By completing activities and posting stories about them on the Your Move website, you earn points which accumulate through the accreditation levels:

- Bronze (100-299 points)
- Silver (300-599 points)
- Gold (600-999 points),
- Platinum (1,000-1499);
- Double Platinum (1,500+ points).

Points can also be redeemed for rewards which can be used to encourage further active travel to school.

Top tip:

Silver accreditation or above earns eligibility to apply for **Connecting Schools Grant** funding, which can be used for items such as bike education, or bike and scooter racks.

Where do I start?

Explore and familiarise yourself with the Your Move website as it will play a key role in facilitating your successful Your Move journey.

In particular make sure you:

- Connect, share and see what others are doing by reading their stories. Write your first story, introducing yourself and your school. Write about why you have joined Your Move, what you hope to achieve and share a photo. You will immediately start earning points!
- Check out the *Activity Planner* page, which has a comprehensive list of activities that schools can add to each Term, then implement.
- Take a look at the Resources page. Here you
 will find active travel lesson plans and how to
 guides written by our expert team that are sure
 to inspire you to get your school moving.
- Browse the Your Move Rewards Shop. Each item has been carefully selected as a reward and encouragement for active travel. You'll see how many points are required for each item and you can add items to your 'Wishlist' to help plan your goals for the year.

How to videos:

To learn how to use each part of the website, watch our how to videos on the resources page or on the link below:

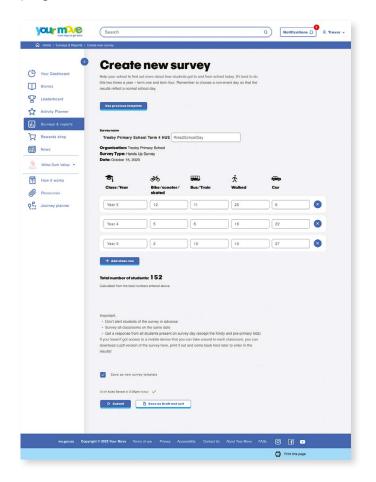
yourmove.org.au/news/new-how-to-videos-launched

After signing up and being onboarded to the program by a Your Move team member, the next steps on the Your Move journey are:

Step 1

Discover how your school moves

Find out how students currently get to school with a short 'Hands up survey'. The results provide a benchmark, helping you to track your schools' progress.



Hands up surveys are a key requirement of the Your Move Schools program and must be done at the beginning and end of each year.

Completing surveys will help your school earn points and track changes in student travel behaviour over time. They can also be rolled out as often as you like, such as before and after an activity or event day.

Step 2

Grow your team

Share the fun by getting others in your school community involved. Students love the opportunity to run their own activities, post stories and earn points for their efforts. Having a mix of parents, teachers, a deputy and student leaders makes a winning combination.

Step 3

Choose activities

Build an active community and inspire new habits by selecting from some of our tried and tested activities or design your own! Our resources page has lesson plans that align to the WA curriculum, event suggestions and *How to guides* that can help get your school moving.



Step 4

Share stories

Sharing your stories is a core part of Your Move. It inspires other schools in the Your Move community and most importantly, earns you points and builds your school's annual accreditation level.

The points you earn for writing a story and linking it to an activity you have completed can be spent in the Your Move Rewards shop. Activities are awarded points depending on their effort and impact.

To earn maximum points:

- Include lots of details of how you went about your event, competition, activity or initiative – this helps others learn from your experiences!
- Share photos or YouTube videos that show what you did this can be of planning sessions, competition entries and event day fun.
- Reflect on the lessons you learnt along the way
 what did and didn't work.
- Highlight observations of changes in travel culture using survey results.
- Share anything you have created, such as action plans, lesson plans, art work or quiz questions.
- Share a story of an event you are planning and then post again once you've completed the event to let us know how it went, what you learnt and how you could do it better next time.

For instructions of how to post your story see: yourmove.org.au/resources/how-to-write-a-story

Top tip:

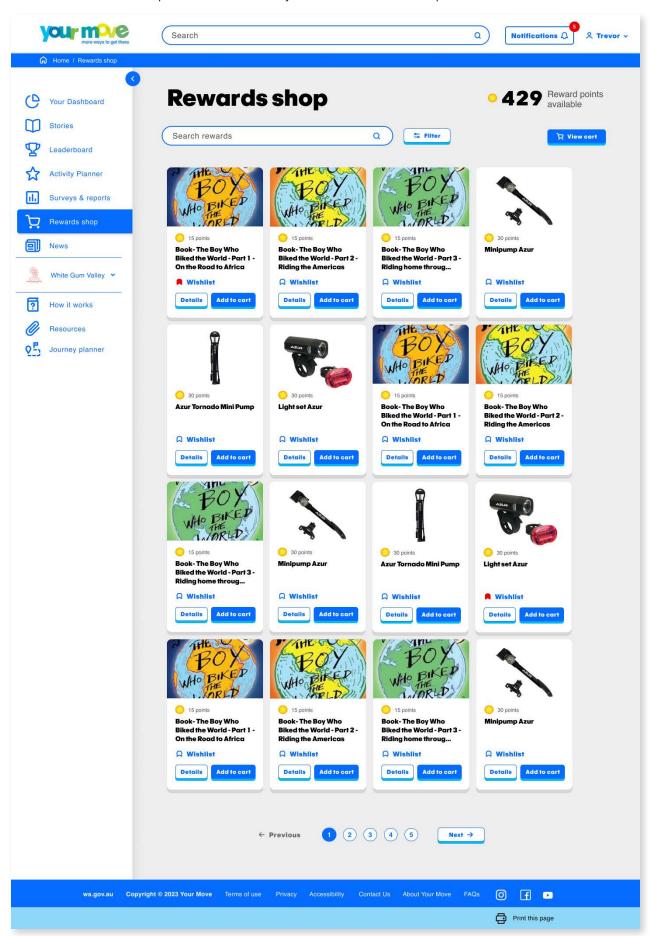
Innovative activities that think outside the box wil earn bonus points!



Step 5

Get rewards

Every time you complete an activity, submit a survey, or post a story, your school will earn points to redeem in our online *Rewards shop*. There are a variety of rewards that will help motivate students to be more active.



With your school team, plan how you will accumulate points by deciding what activities you want to complete over the year, as well as how you will redeem the points you earn.

You can view how many points your school has accumulated on the *Dashboard*. Reward points earned in a calendar year will expire at the end of the following calendar year, but don't worry, we'll send you a reminder!

For more information on the difference between reward points and accreditation points visit:

yourmove.org.au/how-reward-points-and-accreditation-works.

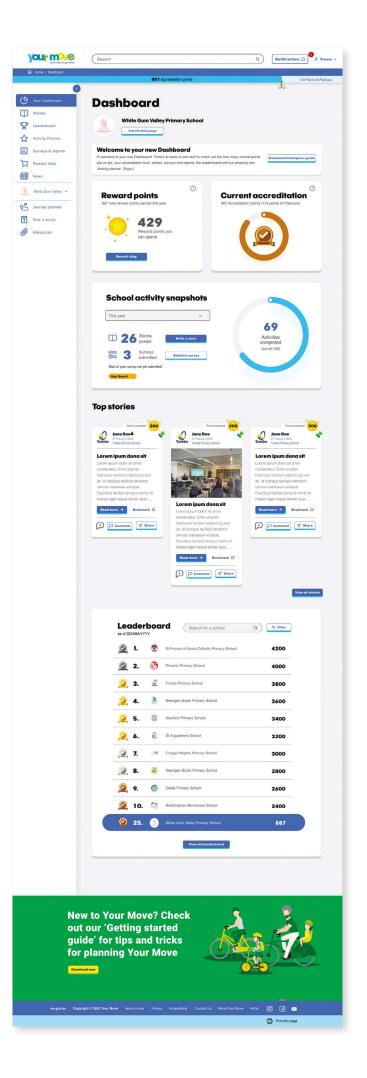
Step 6

Keep going!

Use your rewards to build momentum and implement further activities to encourage active travel at your school. Start small with activities that create easy wins and require minimal resources and time. This will get the school and students excited about Your Move.

Top tip:

Spending your points in the **Rewards Shop** does not affect your acreditation level!



Example Your Move journey

Your Move journeys are all different, and depend on the resources available at the school as well as the particular interests and goals of that school community. The following is an example of a journey a school might take over a year to reach Silver Accreditation.

Silver - Your Move journey

Complete Activity	Points
Start of Year Hands Up Survey	50
Post about goal of reaching Silver with list of actions	15
Write an article in your school newsletter	25
Share a story about Your Move on social media or website	10
Include Your Move as an assembly item	25
Promote Your Move on school website or parent handbook	22
Create a suggestions box to promote active or public transport	15
Hold a strategic Your Move planning session	15
Run a colouring-in competition	22
Lesson Plan: Class collage	25
Class activity: School infrastructure audit	40
Bonus Story points for photos and detailed content (estimated)	40
TOTAL (300 points = Silver level)	304

Bonus points can be earnt when posting stories, by sharing photos, any statistics, adding detailed content, reflections, and talking about any innovations you implemented.

Gold - Your Move journey

Complete Activity	Points
Start of Year Hands Up Survey	50
Write an article in your school newsletter T1,T2 and T3	75
Share a story about Your Move on social media or website T1,T2 and T3	30
Include Your Move as an assembly item T1,T2 and T3	75
Run an active travel event at your school (National Ride to School Day)	40
Run an active travel event at your school (National Walk Safely to School Day)	40
Promote Your Move on school website or parent handbook	25
Suggest path improvements to Local Government	30
Hold a strategic Your Move planning session T1,T2 and T3	45
Run an active travel rewards campaign T1,T2 and T3	150
Lesson Plan: Local transport, global impact	25
Bonus Story points for photos and detailed content (estimated)	40
TOTAL (600 points = Gold level)	625

More information

The Department of Transport acknowledges the Traditional Custodians throughout Western Australia and their continuing connection to the land, waters and community. We pay our respects to all members of the Aboriginal communities and their cultures, and to Elders both past and present.

The information in this brochure is provided in good faith, however the accuracy or appropriateness of the information is not guaranteed.

Published by the Department of Transport, January 2025.

Contact us

If you're stuck for ideas or need more information about Your Move Schools head to yourmove.org.au or get in touch with our travel behaviour change experts:

Web: yourmove.org.au

Email: yourmove@transport.wa.gov.au

Phone: 08 6551 6040

Address: 140 William Street, Perth WA 6000

